

Everyday Starts Here

Download the Everyday App



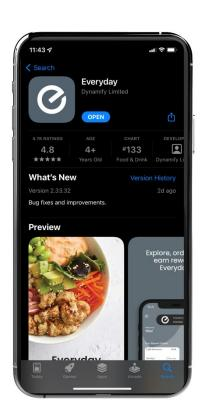
Step 1: Download the app

Step 2: Sign up for an account

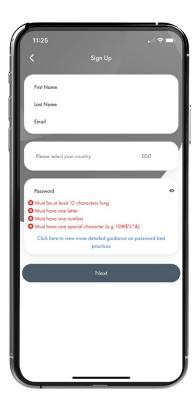
Find Everyday in App store or Google Play by searching 'Everyday'. Download to Your Phone Click the 'Sign Up' button.

Add first and last names, as well as email address. Choose your password.

Choose Notification setting and agree to Terms and Conditions







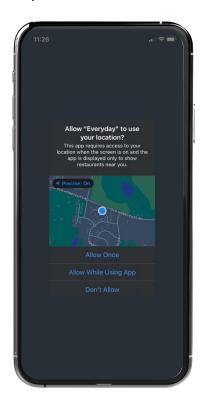


Turn on to receive notification on loyalty programs, specials and promotions

Step 3: Complete Sign Up

You will be asked if you want the app to track your location. Choose your preference.

Click through the next few slides highlighting features available with Everyday.











Step 4: Select your location.

Click Check In

Add your location in the top field (Search Location name) Select your location

Click Check In









Step 5: Using your app (View Only)

Select Dietary restrictions. Save.



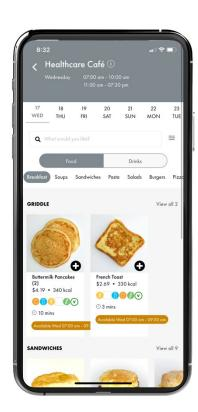
Click option to toggle on and off.

Click Menus to view options

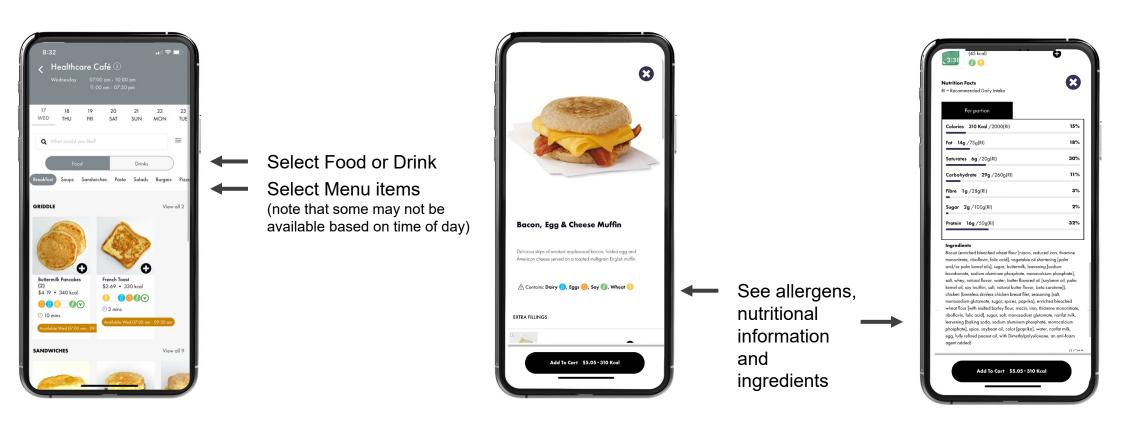


Choose Outlet and click photo to view





Step 5: Using your app (View Only) cont.



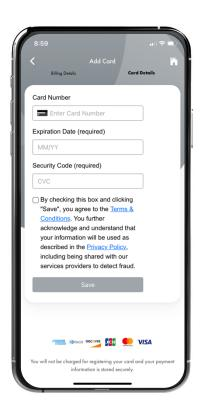
Step 6: Add payment method

Click the Select Payment Methods to show options. Laura Karpf View Account Your recent orders will appear Your recent orders here once you've mo first purchase EARN \$5 100 Prizes of \$100 Use the app to away \$100 prize

Add credit or debit card



Enter info and click 'Add Card'





Step 7: Using your app (Mobile Order)

Select Dietary restrictions. Save.



Click option to toggle on and off.

Click Menus to view options

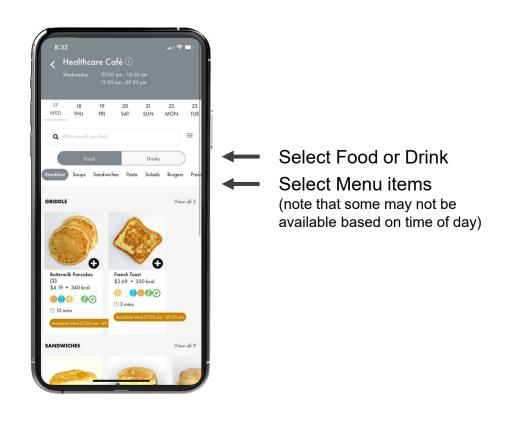


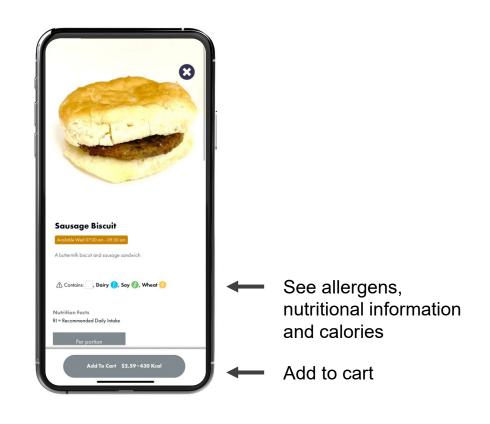
Choose Outlet and click photo to view





Step 8: Using your app (Mobile Order)

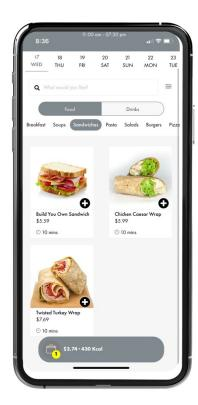


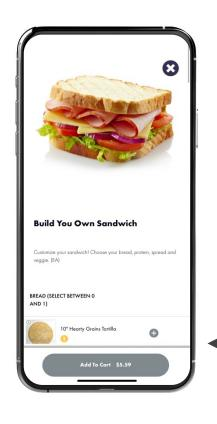


Step 9: Selecting Modifiers (Mobile Order)

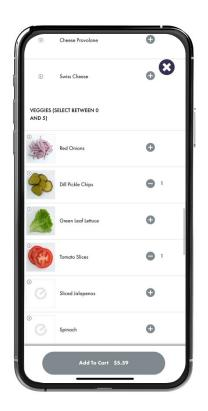
Scroll to view items

Select items





Select options
(ie. Bread, condiments, proteins)



Add to cart

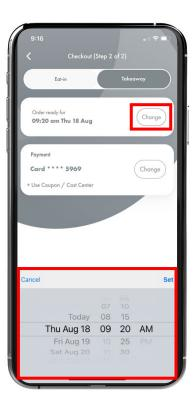
Step 10: Place Order

Credit Card/Mobile Pay

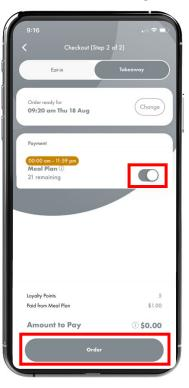
Select Eat-in or Takeaway



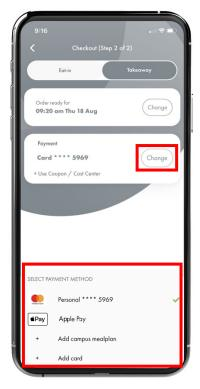
Select time



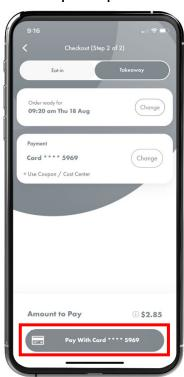
Toggle on Meal Plan and then Select Order



Select Your Payment Method



Click 'Pay With' button at the bottom to complete purchase



After your payment processes, you will be notified when your order is ready.

